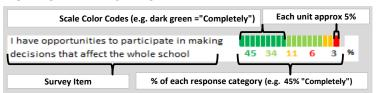
## **CARVER G**

## MY VOICE, MY SCHOOL Parent/Guardian Survey 2016 Report

### **HOW TO READ THIS REPORT**



#### **MEASURE SCORES**

- Scores are calculated by aggregating the response items in that measure, giving more weight to those reponse items that are harder to agree with.
- Because schools are compared to other schools in the district, performance may be labeled "weak" despite having a majority of positive responses to individual items.

### SCORE SCALE 80-100 VERY STRONG STRONG NEUTRAL WEAK

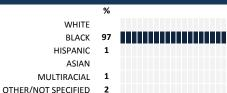
0-19 VERY WEAK

### **RESPONSE RATE**

### 63% My School's Response Rate

- Results not reported for schools with a response rate less than 30%.
- · Response rate estimated by dividing the school's April 2016 enrollment by total number of children parents report having at the school.

# **SURVEYED PARENT RACE**



### SCHOOL RECOMMENDATION

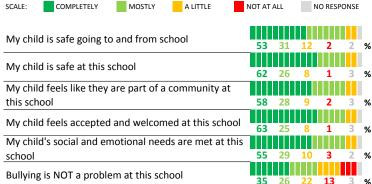
How likely are parents to recommend this school, on a scale of 1 to 10?

My School's Average Score

7.4

### **SCHOOL SAFETY**

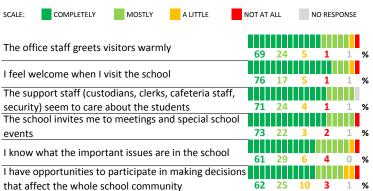
How much do you agree with the following statements about your child's school?



### SCHOOL COMMUNITY

My School's Score	68	STRONG
-------------------	----	--------





## **QUALITY OF FACILITIES**

SCALE: EXCELLENT

My School's Score	57	NEUTRAL
-------------------	----	---------

DON'T KNOW/DNA NO RESPONSE

How would you rate the quality of the following facilities at your school? POOR

SATISFACTORY

Your child's classroom	54 33 4 8 2 %
Access to technology	51 31 5 11 3 %
Library	53 33 <b>2</b> 8 5 %
Gym	<b>52 33 3</b> 9 3 %
Food services/nutritious meals	49 37 3 8 3 %
Overall cleanliness of the school	57 32 1 6 3 %

## PARENT-TEACHER PARTNERSHIP

that affect the whole school community


My School's Score	45	NEUTRAL
-------------------	----	---------

,				
How much do you agree with the following statements about your child's				
teacher?				
SCALE: COMPLETELY MOSTLY A LITTLE	NOT AT	ALL	NO RESPON	SE
The teacher(s) respects me				
The teacher(3) respects the	79	<b>16 3</b>	<b>1</b> 1	. %
The teacher(s) does his or her best to help my c	hild			
learn	79	<b>15</b> 4	1 (	%
The teacher(s) always has my child's best intere	st in			
mind	79	16 <b>3</b>	<b>2</b> (	%
I am comfortable sharing my concerns with this				
teacher(s)	74	19 5	<b>2</b> (	%
My child can learn a lot from this teacher(s)				
	73	22 3	<b>2</b> 1	. %
My child will be more successful as an adult bec	ause			
of this teacher(s)	63	26 6	<b>3</b> 1	. %
The teacher(s) let me know what they are worki	ng			
on in class	67	22 6	4 (	%
The teacher(s) contacts me personally to discuss	s my			
child (strengths, weaknesses)	63	21 8	<b>7</b> 1	. %
The teacher(s) provides suggestions for how to				

65 18 10 **6** 

## **ADDITIONAL ITEMS**

How much do you agree with t	the following statements?
------------------------------	---------------------------





support my child in school